water chestrut and giant salvinia choke our lakes and ponds, interfering with boating and other recreation.

Invasive animals like the snake-compete with and displace native species, harming the diversity and health of our rivers and streams.

Invasive insects like the emerald streams.

Invasive insects like the emerald sash borer, Japanese beetle and hemlock woolly adelgid kill millions of native trees each year.

A variety of plants and animals has invaded our forests, fields and waters.

Other types of invasive organisms in the area

Don't purchase or transplant invasive plants. Ask plant sellers before you buy, to be sure the plant you want is not invasive, and ask for alternatives if it is. Take the "Recommended Landscape Alternatives to Invasive Plants" wallet guide from this brochure with you to your nurseries and show them some examples.

Become an educated consumer

Seeds of invasive plants are well adapted to spreading and easily "hitchhike" to new environments. Weed seeds can be carried in soil trapped in shoe or tire treads, in the soil of transplanted plants, in hay or straw used to stop erosion or feed animals, or even on your pant legs. Please help prevent new invasions by cleaning soil from your shoes and the tires of vehicles that may be driven into natural areas.

Spread the word, not the weed

What you can do... at home and in your parks

In your own backyard

Learn about the plants on your property. Do you have invasive plants? Do the invasive plants overwhelm the native plants? Consider removing invasive plants from your yard and garden, and replace them with non-invasive and native plants in your landscaped areas. Don't feel like you have to do it all at once; remove and replace invasive plants as your time and budget allow. Every little bit helps.

Volunteer your time

Local groups and park managers host year-round volunteer work parties, so consider lending a few hours to help protect and restore your favorite parks and natural areas. Removing invasive plants is a healthy form of outdoor exercise suitable for all ages, and it's rewarding work.

Where to find more information

Many states, counties and university extension services can help you gather more information, and regional non-profit groups offer excellent resources and post their volunteer opportunities. Visit these organizations online:

- The Nature Conservancy of MD/DC
- www.nature.org/maryland/invasives
- National Park Service www.nps.gov/plants/alien
- * Mid-Atlantic Exotic Pest Plant
- Council www.ma-eppc.org
- The Nature Conservancy's Global Invasive Species Team
- tncweeds.ucdavis.edu
- Maryland Native Plant Society www.mdflora.org

This brochure produced through the dedication and cooperation of the following partners:







USDA Invasive Species Information Center

www.invasivespeciesinfo.gov

- Maryland DNR Invasive Species Resource Center
 - www.dnr.state.md.us/invasives
- Virginia DCR Natural Heritage www.dcr.virginia.gov/natural_ heritage/invspinfo.shtml
- West Virginia DNR Wildlife Resources

www.wvdnr.gov/Wildlife/ InvasiveWV.shtm





© 2008 The Nature Conservancy Illustrations by Rachel Rogge

local groups.

For a start, unfold this brochure to the inside section, where you will learn how to identify 10 of the most prevalent and problematic invasive plants in our region and how to control them. You can also participate in plant walks, weed control workdays, and invasive species trainings offered by

Learn how to identify invasive plants

immeasurable. Whether you are acting as a steward for your own property, a local park, or a far away natural area, invasive plants are likely to be a problem. In the face of such global threats to biodiversity as habitat destruction and climate change, we can each and controlling the spread of and controlling the spread of

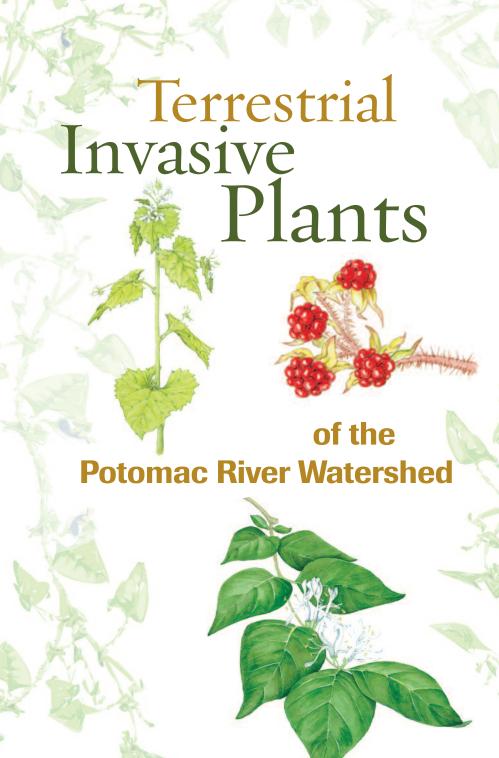
Invasive species are one of the top threats to our natural heritage, along with habitat loss and degradation. Invasive plants can displace native species, eliminate food and habitat for wildlife, alter regimes and nutrient cycling in soils, and inhibit nativeplant regeneration. In the U.S. alone, invasive species cost over alone, invasive species cost over and control, and the cost they and control, and the cost they inflict on our natural heritage is

Why should you be concerned?

keep them in check in their native ranges, they reproduce rapidly and apread aggressively, taking over natural areas and altering biological communities. Invasive plants have been referred to as a form of biological pollution.

Invasive plants are usually nonnative species that have been introduced intentionally or by accident and spread from human settings into natural areas with negative effects to our economy, environment or health. Free from the plant-eaters and parasites that

What is an invasive plant?





Garlic Mustard

Alliaria petiolata

- Garlic mustard has a two-year life cycle, and one plant can produce more than 7,000 seeds before dying. The plants smother spring wildflowers and produce toxins to prevent the growth of native plants.
- The leaves and habit of 1st and 2nd year plants are different, but the scalloped-edge leaves, white

four-petaled flowers in the 2nd year, and

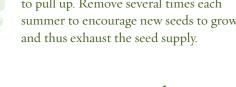
bent white taproot are easy to identify.

To remove, pull gently to dislodge the root, preferably when the soil is moist. Discard flowering and seeding plants with your garbage.

Japanese Stiltgrass

Microstegium vimineum

- This annual grass shows up in the summer and rapidly forms a dense monoculture along roads, woods and streams, choking out groundcovers and tree seedlings. Each plant can form 1,000 seeds.
- Stiltgrass leaves are divided into unequal halves by a silvery line. The plant gets its name from the aboveground roots that hold it up, like stilts on a boardwalk.
- Its shallow roots make stiltgrass easy to pull up. Remove several times each summer to encourage new seeds to grow and thus exhaust the seed supply.





Berberis thunbergii

- This plant can form dense thickets and alters the pH, nitrogen and biological activity levels in the soil, preventing native forest species from growing.
- The Japanese barberry's spoonshaped leaves have smooth edges, distinctive solitary spines by the buds and red berries that may persist through
- In natural areas, cut the plants close to the ground. In garden settings, pull or dig up plants, removing all root fragments to prevent regrowth.

Japanese Honeysuckle

Lonicera japonica

- This twining vine can strangle and overwhelm small trees, carpet forest floors and alter the structure of a forest.
 - The evergreen leaves of Japanese honeysuckle grow opposite one another, and the bark shreds off in long brown and tan strips. Fragrant flowers emerge in the spring, and black berries may persist through the winter.
- In natural areas, cut the vines at the ground and again at eye level. Untwine the cutaway section, and leave the remainder above to dry out and die.



Bush Honeysuckle

Lonicera maackii, L. morrowii, L. tartarica

- This bush forms dense thickets, competes with native species for soil nutrients and casts dense shade from early spring to late fall, preventing the growth of species beneath.
- The bush honeysuckle's leaves grow opposite one another, and the bark looks like it has been scratched by a cat. Fragrant flowers emerge in the spring, and the multi-branched shrubs can reach 20 feet in height.

Red berries persist through the fall into early winter.

In natural areas, cut the plants close to the ground. In gardens, pull or dig up plants, removing all root fragments.



Hedera helix

This evergreen vine can kill large trees, or weigh them down to the point of collapse. On the ground, it can rapidly smother native vegetation, even the toughest weeds.

- English ivy leaves stay dark green year round, but as the ivy climbs trees, its leaves change shape and vines grow hairy. The vines produce blue-black berries in the fall.
- On trees, cut a section of vine near the base and pry from the tree to leave a gap. In gardens, pull or dig up all root fragments of groundcover.



Exotic Wisteria

Wisteria floribunda, W. sinensis

This twining vine can strangle and overtop tall trees, carpet forest floors, and alter the structure of a forest

- Wisteria's crinkled leaves are composed of many small leaflets (compound). and the bark is gray and tightly stretched. Short-lived fragrant purple flowers emerge in early summer and yield long fuzzy seed pods.
- In natural areas, cut the vines at the ground and again at eye level. Untwine the cutaway section, and leave the remainder above to dry out and die.



Wineberry

Rubus phoenicolasius

- This bush can form dense thickets and displaces native plants that provide food and shelter for birds and mammals.
- Wineberry leaves are comprised of three leaflets—the middle one larger than the other two—and the underside of the leaves is white. Arching stems with red hairs and red thorns and red fruit in summer are distinctive.
- In natural areas, cut the plants close to the ground and cut rooting tips. In gardens, pull or dig up plants, removing all root fragments to prevent regrowth.



Celastrus orbiculatus

This twining vine can strangle and overtop tall trees, form dense thickets, and alter the structure of a forest.

The glossy leaves have small teeth, and leaf tips are rounded, or may narrow to a point. Young vines have small white dots and very sharp buds. Older bark is rough and furrowed.

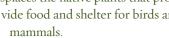
In natural areas, cut the vines at the ground and again at eye level. Untwine the cutaway section, and leave the remainder above to dry out and die.



Multiflora Rose

Rosa multiflora

 This bush crowds out native vegetation, depletes soil nutrients, climbs trees, and displaces the native plants that provide food and shelter for birds and



- The toothed leaves of multiflora rose have bases that resemble eyelashes. Curved thorns, white flowers in early summer and red fruits in the fall are distinctive features.
- In natural areas, cut stems of the plants close to the ground and cut rooting tips. In gardens, pull or dig up plants, removing all root fragments.







Non-Invasive Shrubs

Amelanchier canadensis-Shadbush Aronia arbutifolia-Red chokeberry Calycanthus floridus—Carolina allspice Camellia japonica-Japanese camellia Clethra alnifolia—Sweet pepperbush Cornus sericea-Red-osier dogwood Corylus americana-Hazelnut Daphne x burkwoodii-Burkwood daphne Fothergilla gardenii-Dwarf fothergilla Hamamelis spp.—Witch hazel *Hydrangea spp.*—Hydrangea *llex glabra*—Inkberry Ilex verticillata-Common winterberry Itea virginica-Virginia sweetspire Physocarpus opulifolius-Ninebark Prunus laurocerasus-Cherry laurel Syringa meyeri-Meyer lilac Vaccinium spp.-Blueberry Viburnum dentatum-Arrowwood viburnum Viburnum prunifolium-Blackhaw viburnum

Keep your garden invasives-free

Your garden is a place for beauty and enjoyment, and you can make a difference in protecting natural areas and wildlife habitat by choosing the right plants. Many non-invasive plants are available as alternatives for your use.

How to use this guide

Take this wallet guide with you to the nursery to help you make good choices. The lists should give you a start—but always be sure to ask if plants are known invaders, and avoid those that are or could be.







Recommended Landscape Alternatives to Invasive of the Potomac River Watershed and **Surrounding Region** wallet guide

Non-Invasive Trees

Asimina triloha-Paw Paw Acer rubrum—Red maple Amelanchier laevis-Serviceberry Celtis occidentalis-Common hackberry Cercis canadensis-Fastern redbud Chamaecyparis spp.—Falsecypress Chionanthus virginicus-Fringetree Fagus sylvatica—American beech Franklinia alatamaha-Franklinia Halesia carolina-Carolina silverbell *llex opaca*—American holly Liquidambar styraciflua—Sweetgum Magnolia grandiflora-Southern magnolia Nyssa sylvatica-Black gum Ostrya virginiana-Ironwood Picea pungens-Colorado spruce Platanus occidentalis-American sycamore Ouercus alba-White oak Quercus palustris-Pin oak Quercus phellos-Willow oak Thuja occidentalis-Arborvitae

Non-Invasive Vines Non-Invasive Perennials AVOID THESE INVADERS **AVOID THESE INVADERS** Aristolochia macrophylla-Dutchman's pipe Aster divaricatus-White wood aster Trees and Shrubs **Grasses, Flowers, Vines, Groundcovers** Bignonia capreolata-Crossvine Baptisia australis—Blue false indigo Acer platanoides—Norway maple Akebia quinata-Five-leaved akebia Campsis radicans-Trumpet creeper Coreopsis spp.-Tickseed Acer pseudoplatanus—Sycamore maple Celastrus orbiculatus-Bittersweet Hydrangea anomala petiolaris—Climbing Echinacea purpurea—Eastern purple Ailanthus altissima—Tree of heaven Clematis terniflora—Sweet autumn hydrangea coneflower Bambusa-Exotic bamboo clematis Lonicera sempervirens-Native honey-Eupatorium spp.—Joe-pye weed Berberis thunbergii—Japanese barberry Euonymous fortunei—Wintercreeper suckle Heuchera spp.—Coralberry Buddleia davidii-Butterfly bush Hedera helix—English ivy Parthenocissus quinquefolia-Virginia *Iris versicolor*—Blue flag iris Eleagnus spp.-Autumn olive Hemerocallis fulva—Common daylily Lobelia cardinalis-Cardinal flower Iris pseudacorus-Yellow flag iris creeper Euonymous alatus—Burning bush Wisteria frutescens-American wisteria Monarda spp.-Beebalm Ligustrum spp.—Privet Lonicera japonica-Japanese honeysuckle Rudbeckia hirta-Black-eyed Susan Lonicera spp.—Bush honeysuckle Lythrum salicaria-Purple loosestrife **Non-Invasive Groundcovers** Sedum 'Autumn Joy'-Stonecrop Nandina domestica-Heavenly bamboo Miscanthus sinensis-Chinese silver grass Aster ericoides-Heath aster Solidago spp.—Goldenrod Paulownia tomentosa-Empress tree Pennisetum alopecuroides-Fountain grass Athyrium filix-femina-Lady fern Tiarella spp.-Foamflower Phyllostachys aurea—Golden bamboo Ranunculus ficaria—I esser celandine Chrysogonum virginianum-Green-and-Prunus subhirtella-Higan cherry Vinca spp.—Periwinkle **Non-Invasive Grasses and Sedges** gold Pyrus calleryana—Callery pear Wisteria sinensis/floribunda-Chinese/ Erica carnea—Spring heath Calamagrostis x acutiflora 'Karl Foerster'-Ouercus acutissima-Sawtooth oak Japanese wisteria Juniperis horizontalis-Creeping juniper Feather reed grass Spirea japonica—Japanese spirea Phlox stolonifera—Creeping phlox Carex albursina—White bear sedge *Ulmus parvifolia*—Chinese elm Phlox subulata—Moss phlox Carex pennsylvanica—Early sedge Viburnum dilatatum-I inden viburnum Rudbeckia fulgida 'Goldstrum'-Golden Panicum virgatum-Switchgrass Viburnum plicatum—Doublefile viburnum coneflower Schizachyrium scoparium-Little bluestem Viburnum sieboldii-Siebold viburnum